COMMONWEALTH OF KENTUCKY BEFORE THE PUBLIC SERVICE COMMISSION

RECEIVED

In the Matter of:

APR 1 1 2017

ELECTRONIC APPLICATION OF LOUISVILLE GAS)	PUBLIC SERVICE COMMISSION
AND ELECTRIC COMPANY FOR A DECLARATORY ORDER)	
REGARDING THE PROPER METHOD OF)	CASE NUMBER
MUNICIPAL FRANCHISE FEE COLLECTION)	2016-00317

COMMENT BY METROPOLITAN HOUSING COALITION TO THE PUBLIC SERVICE COMMISSION BY CATHY HINKO, EXECUTIVE DIRECTOR

MHC is a nonprofit, nonpartisan membership organization incorporated under the laws of the Commonwealth of Kentucky in 1989 and comprised of over 300 organizational and individual members. MHC members include representatives of low-income households, private and non-profit housing developers, service providers, financial institutions, faith-based and neighborhood groups, as well as other advocacy groups, advocating in a united voice for fair, safe, and affordable housing in the Metro Louisville area. For over two decades, MHC has organized the Metro Louisville community to provide equitable, accessible housing choices for all persons through advocacy, public education, and through support for affordable housing providers.


The Metropolitan Housing Coalition (MHC) submits this comment in the Franchise Fee case to make two points.

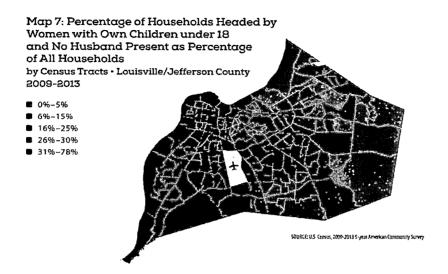
According to the pleadings filed by LG&E, LG&E stopped collecting the franchise fee through the base rate. Instead LG&E put the franchise fee in a line item. However, my base rate did not go down to reflect that the fee was no longer part of the base rate and I live in the city covered by the franchise fee. I attach my personal bills of December 2014 and January 2015 where you can see the base rate is the

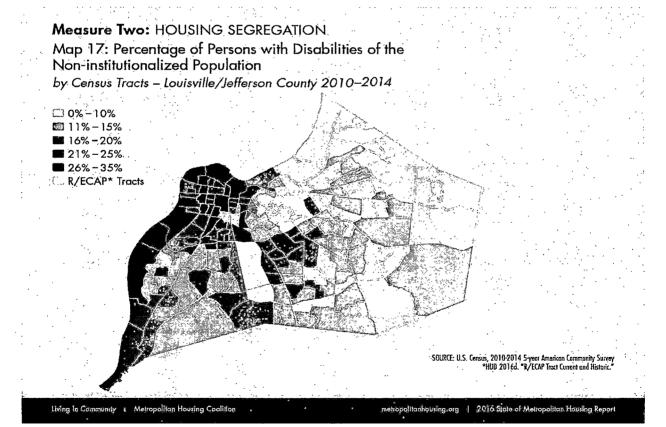
same, but in the January bill is a line for a franchise fee. MHC asserts that LG&E has illegally been profiteering from failure to lower the base rate as of December 1, 2014.

MHC asserts that all areas of Louisville Metro under the jurisdiction of the Louisville Metro Council who voted on the franchise fee were represented and should be covered. Failure to do so is a violation of the Fair Housing Act, Title VIII of the Civil Rights Act and the Fair Housing Act of Kentucky.

There are 83 cities that have asserted exemption. All the residents of those cities are represented by a Louisville Metro Councilmember. However the striking difference between those cities and Jefferson County is that they are disproportionately white and disproportionately not disabled and disproportionately not headed by a female sole adult in contrast to the areas that are not exempt.







To show the disparity by race attached is the racial breakdown by Jefferson County and then by each small city. Both the 2010 Census and American Community Survey, a part of the Census which is more current as it is based on information from 2011-2015 and is used in planning by cities, are attached.

Either count shows that the exempt cities are disproportionately white and have disproportionately fewer Blacks. Using the 2010 Census, while Blacks are 22% of the population in Jefferson County, they are only 12% of the population in the exempt cities.

This racial bias is recapitulated in persons with disabilities and in female-headed households with . children, using the maps above compared to where the exempt cities are located.

On June 25, 2015, the United States Supreme Court settled the law of the United States under the Fair Housing Act (FHA) 82 Stat.81, as amended, 42 U.S.C. Section 3601 *et seq.* The Court upheld that "disparate impact" claims are cognizable under the law. The case is *Texas Department of Housing and Community Affairs*, *et al. v. Inclusive Communities Project*, *Inc.*, *et al.*, 576 U.S.____, 2015 WL 2473449 (June 25, 2015).

This case involved the way a state regulated a program from the United State Treasury Department. The case held that a plaintiff does not have to prove is intent to discriminate. As the Court says, "recognition of disparate-impact liability under the FHA plays a role in discovering discriminatory intent: It permits plaintiffs to counteract unconscious prejudices and disguised animus that escape easy classification as disparate treatment." Page 17.

But the heart of the disparate-impact case includes "...zoning laws and other housing restrictions that function unfairly to exclude minorities for certain neighborhoods without any sufficient justification." Page 17. Utilities are a part of housing and the cost of utilities should not have a disparate negative impact protected classes.

Thank you for your attention to these comments.

Cathy Hinko , Executive Director

4 11 2017 Date

Metropolitan Housing Coalition P.O. Box 4533 Louisville, KY 40204 502 584-6858 cathy@metropolitanhousing.org

Attachment A- Hinko LG&E bill December 2014

Attachment B- Hinko LG&E bill January 2015

Attachment C- Spreadsheet showing the racial breakdowns for all of Jefferson County and for the independent cities in Jefferson County

Case 2016-00317 Comments by Metropolitan Housing Coalition

Attachment A



Customer Service: Telephone Payments:

Walk-In Center: Online Customer Self-Service:

1-502-589-1444 (M-F, 7 a.m. to 7 p.m. ET) 1-502-589-1444; press 1-2-3 (24 hours a day; \$2.25 fee) Open Mon-Fri 8 a.m. to 5 p.m. ET www.lge-ku.com (24 hours a day)

DUE DATE Pay This Amount 12/12/14 \$78.43

1 PPL company

Late Payment Fees will be applied to current charges if the current amount due is not received in full by the payment due date on this bill even if payment arrangements have been made. Please have your account number available when calling to discuss your account.

Averages for Billing Period	This Year	Last Year	
Average Temperature	្ 53°	50°	
Number of Days Billed	28	30	
Electric/kwh per day	5.8	5.5	
Gas/ccf per day	1.5	1.2	

A C	COUNTIN	FORMA	TON
1 2 2 2 2 2 2 2 2 2 2 2 2 2 2 2 2 2 2 2	THE PERSON NAMED IN	distribution of the second	建筑是种位

Account Number: **Account Name:**

CATHY HINKO

Service Address:

Date Bill Mailed:

1941 Payne St Apt 1f LOUISVILLE KY

Next Read Will Occur: 12/15/14 - 12/17/14

11/14/14 (Meter Read Portion 11)

	SUMMARY	
Previous Balance	A CONTRACTOR OF THE CONTRACTOR	62.41
Payment(s) Received 10/17 - 11/13		-62.41
Balance as of 11/13		0.00
Current Electric Charges	26.32	
Current Gas Charges	52.11	
Current Charges as of 11/13		78.43
Total Amount Due		78.43

ate Type: Residential Electric Service asic Service Charge	The second secon	Meter Reading Information	
	10.75	Meter # 535783	•
nergy Charge (\$0.08076 x 164 kWh) ectric DSM (\$0.00543 x 164 kWh)	13.24	Actual Reading on 11/13/14	95904
ectric Fuel Adjustment (\$0.00004 x 164 kWh)	0.89	Previous Reading on 10/16/14	<u>9</u> 5740
avironmental Surcharge (4.760% x \$24.89)	0.01	Current kwh Usage	164
ome Energy Assistance Fund Charge	1.18	Meter Multiplier	1
	0.25	Metered kwh Usage	164
Total Electric Charges	\$26.32		

ate Type: Residential Gas Service asic Service Charge as Distribution Charge (\$0.26419 x 43 ccf) as Supply Component (\$0.62313 x 20 ccf) as Supply Component (\$0.56128 x 23 ccf) eather Normalization Adjustment (\$0.26419 x -0.566 ccf)	13.50 11.36 12.46 12.91 -0.15	Meter Reading Information Meter # 359799 Actual Reading on 11/13/14 Previous Reading on 10/16/14 Current ccf Usage Meter Multiplier	2520 <u>2477</u> 43
--	---	---	----------------------------------

ase see reverse side for additional charges.

Company of the second s

	·		•
GAS CHARGE	BES (com)		
Gas DSM (\$0.01623 x 43 ccf)	0.70	Metered ccf Usage	43
Gas Line Tracker	1.08		
Home Energy Assistance Fund Charge	0.25	•	•
Total Gas Charges	\$52.11		
	•	ARCHITECTURE CONTRACTOR	
EN SAME TO THE STATE OF THE STA	SEMATION		
は、一般には、一般には、一般には、一般には、一般には、一般には、一般には、一般に			
Late Charge to be Assessed After Due Date \$2.35			
·			
Environmental Surcharge: A monthly charge or credit passed of			ution-control
equipment needed to meet government-mandated air emission r	eduction require	ments.	
	·-···		
TO THE MEDITANTIA	E O E IVIA UNION		
	SECTION SHOWING THE SECTION OF SHEET		THE RESERVE THE PROPERTY OF THE PERSON OF TH
The power to save. It's in your hands. The amount of electric	ity you consume	ed during this billing cycle	resulted in the
production of approximately 328 pounds of CO2 (carbon). A typi	ical residential c	ustomer uses 1.000 kilow	att hours of
electricity per month, which would result in the production of 2,00	0 lbs. of carbon	. Visit our website at	
www.lge-ku.com/savingenergy for energy-saving tips designed to	help you bette	r manage and lessen the	environmental
impact of your energy usage.	. ,		
		٠,	•
For a copy of your rate schedule, visit www.lge-ku.com or call ou	r Customer Sen	vice Department.	
			•
·			,
•		•	
		•	
			•
,			·

Case 2016-00317 Comments by Metropolitan Housing Coalition

Attachment B



PPL company

Customer Service: Telephone Payments:

Walk-In Center: Online Gustomer Self-Service: 1-502-589-1444 (M-F, 7 a.m. to 7 p.m. ET) 1-502-589-1444; press 1-2-3 (24 hours a day; \$2.25 fee) Open Mon-Fri 8 a.m. to 5 p.m. ET www.lge-ku.com (24 hours a day)

 DUE DATE
 Pay This Amount

 01/14/15
 \$133.89

Late Payment Fees will be applied to current charges if the current amount due is not received in full by the payment due date on this bill even if payment arrangements have been made. Please have your account number available when calling to discuss your account.

Averages for Billing Period	This Year	Last Year	
Average Temperature	41°	40°	
Number of Days Billed	33	31	
Electric/kwh per day	7.0	6.9	
Gas/ccf per day	3.1	3.3	

							T	

Account Number:
Account Name:

Service Address:

CATHY HINKO 1941 Payne St Apt 1f.

LOUISVILLE KY

Next Read Will Occur:

01/15/15 - 01/20/15

Date Bill Mailed:

12/17/14 (Meter Read Portion 11)

BILLING S	UMMARY	
Previous Balance		78.43
Payment(s) Received 11/14 - 12/16		-78.43
Balance as of 12/16		0.00
Current Electric Charges	32,44	
Current Gas Charges	99.60	
Current Taxes and Fees	1.85	
Current Charges as of 12/16		133.89
Total Amount Due		133.89

ELECTRIC	CHARGES			
Rate Type: Residential Electric Service Basic Service Charge Energy Charge (\$0.08076 x 232 kWh) Electric DSM (\$0.00543 x 232 kWh) Electric Fuel Adjustment (\$-0.00097 x 232 kWh) Environmental Surcharge (5.460% x \$30.52) Home Energy Assistance Fund Charge Total Electric Charges	10.75 18.74 1.26 -0.23 1.67 0.25	Meter Reading Information Meter # 535783 Actual Reading on 12/16/14 Previous Reading on 11/13/14 Current kwh Usage Meter Multiplier Metered kwh Usage	96136 95904 232 1 232	
	402.77			

GAS CHARG	ES Hill		
Rate Type: Residential Gas Service Basic Service Charge Gas Distribution Charge (\$0.26419 x 104 ccf) Gas Supply Component (\$0.56128 x 104 ccf) Weather Normalization Adjustment (\$0.26419 x -10.468 ccf)	13.50 27.48 58.37 -2.77	Meter Reading Information Meter # 359799 Actual Reading on 12/16/14 Previous Reading on 11/13/14 Current ccf Usage	2624 2520 104

lease see reverse side for additional charges.

NUMBER OF THE PROPERTY OF THE	
GAS CHARGES (cont)	
Gas DSM (\$0.01623 x 104 ccf) 1.69 Meter Multip	
Gas Line Tracker 1.08 Metered ccf	Usage 104
Home Energy Assistance Fund Charge 0.25	
Total Gas Charges \$99.60	On the later is grant for the second
JAXES AND FEES	
Expedice For Lordarille	
Total Taxes and Fees \$1.85	
\$1,00	
	DOPSION CONTRACTOR IN THE PROPERTY OF THE PROP
A THE AREA OF THE PROPERTY OF	
Late Charge to be Assessed After Due Date \$4.01	. Designation
	· · · · · · · · · · · · · · · · · · ·
* MPORTANT INFORMATION	
The power to save. It's in your hands. The amount of electricity you consumed during this production of approximately 464 pounds of CO2 (carbon). A typical residential customer uses electricity per month, which would result in the production of 2,000 lbs. of carbon. Visit our was	1.000 kilowatt hours of
www.lge-ku.com/savingenergy for energy-saving tips designed to help you better manage and impact of your energy usage.	d lessen the environmental
www.lge-ku.com/savingenergy for energy-saving tips designed to help you better manage and	d lessen the environmental
www.lge-ku.com/savingenergy for energy-saving tips designed to help you better manage and impact of your energy usage.	d lessen the environmental
www.lge-ku.com/savingenergy for energy-saving tips designed to help you better manage and impact of your energy usage.	d lessen the environmental
www.lge-ku.com/savingenergy for energy-saving tips designed to help you better manage and impact of your energy usage.	d lessen the environmental
www.lge-ku.com/savingenergy for energy-saving tips designed to help you better manage and impact of your energy usage.	d lessen the environmental
www.lge-ku.com/savingenergy for energy-saving tips designed to help you better manage and impact of your energy usage.	d lessen the environmental
www.lge-ku.com/savingenergy for energy-saving tips designed to help you better manage and impact of your energy usage.	d lessen the environmental
www.lge-ku.com/savingenergy for energy-saving tips designed to help you better manage and impact of your energy usage.	d lessen the environmental
www.lge-ku.com/savingenergy for energy-saving tips designed to help you better manage and impact of your energy usage.	d lessen the environmental
www.lge-ku.com/savingenergy for energy-saving tips designed to help you better manage and impact of your energy usage.	d lessen the environmental

Case 2016-00317 Comments by Metropolitan Housing Coalition

Attachment C

		,								
2142598 Kingsley	381	367	. 0	3	4	0	0	1	6	
2143900 Langdon Place	936	713	101	5	51	0	0	20	46	
2146540 Lincolnshire	148	1 41	O ,	0	1	0	0	2	4	
2148558 Lyndon	11002	8515	1229	23	230	2	16	233	754	
2148648 Lynnview	914	839	21	2	1	0	0	11	40	
2149800 Manor Creek	140	132	0	0	6	0	0	0	2	
2150412 Maryhill Estates	179	170	0	0	. 0	0	4	3	. 2	
2151193 Meadowbrook Farm	136	121	10	0	0	0	0	1	4	
2151258 Meadow Vale	736	663	33	0	6	0	2	4	28	
2151294 Meadowview Estates	363	274	62	0	6	0	0	5	16	
2151978 Middletown	7218	6146	504	7	202	3	8	115	233	
2152842 Mockingbird Valley	167	153	4	0	7	0	0	2	1	
2153328 Moorland	431	358	54	0	6	. 0	0	7	6	
2154660 Murray Hill	582	558	. 9	0	8	0	0	3	4	
2156550 Norbourne Estates	441	427	5	0	2	0	0	0	7	
2156730 Northfield	1020	890	91	0	19	0	3	3	14	
2156928 Norwood	370	348	4	0	3	0	0	6	9	
2157658 Old Brownsboro Place	353	329	9	0	7	0	0	1	7	
2159322 Parkway Village	650	589	16	4	8	0	1	8	24	
2161554 Plantation	832	606	102	5	10	1	2	32	74	
2162370 Poplar Hills	362	42	210	2	4	0	1	2	101	
2163264 Prospect	4698	4220	165	1	168	1	3	46	94	
2165208 Richlawn	405	390	4	0	3	0	3	1	4	
2165766 Riverwood	446	431	2	0	7	0	0	4	2	
2166486 Rolling Fields	646	638	4	0	1	0	0	2	1	
2166504 Rolling Hills	959	758	103	4	17	2	0	10	65	
2167944 St. Matthews	17472	14866	1045	29	445	3	20	294	770	
2167998 St. Regis Park	1454	1401	19	0	5	0	0	7	22	
2169384 Seneca Gardens	696	667	11	0	3	0	0	5	10	
2170284 Shively	15264	6835	7385	25	100	12	47	319	541	
2172138 South Park View	7	7	0	0	0	0	0	. 0	0	
2172770 Spring Mill	287	273	11	Ō	0	0	0	1	2	
2172790 Spring Valley	654	595	20	0	20	0	0	11	8	
2174064 Strathmoor Manor	337	317	1	1	4	0	0	4	10	
2174082 Strathmoor Village	648	598	1 5	0	15	3	0	7	10	
2175190 Sycamore	160	134	24	0	0	0	0	1	1	
2175963 Ten Broeck	103	95	3	. 0	3	0	0	2	0	
2176380 Thornhill	178	161	7	0	4	0	0	4	2	
2180913 Watterson Park	976	558	195	1	5	1	1	25	190	
2181372 Wellington	565	539	1	. 2	9	0	0	5	9	
2181624 West Buechel	1230	548	453	5	20	0	5	56	143	

2010 Decennial Census

		T. I. I.								
	_	Total				Hispanic				<u> Hispanic</u>
***************************************	City/Town	Population	White	Black	AIAN	Asian	NHOPI	Other	Multiple	Any Race
	efferson County, Kentucky	741158	522623	152451	1492	16171	403	1255	14221	32542
2101504 A	_	2348	2205	34	1	49	0	9	14	36
	Audubon Park	1473	1419	18	0	4	0	1	11	20
2103376 B		494	440	18	1	17	0	0	5	13
	Barbourmeade	1218	1166	18	1	10	0	0	5	18
	Beechwood Village	1324	1215	35	0	19	1	4	12	38
2105392 B	Sellemeade	865 -	807	31	0	7	0	0	. 9	11
2105464 B		321	307	8	0	1	0	3	0	2
	llue Ridge Manor	767	705	32	0	16	1	2	4	7
2109532 B		435	381	19	1	0	0	0	9	25
	roeck Pointe	272	256	13	0	0	0	0	2	1
	rownsboro Farm	648	607	13	0	11	0	1	8	8
	rownsboro Village	319	311	2	0	1	0	0	3	2
2112066 C	_	175	159	1	1	4	0	0	1	9
2116395 C	oldstream	1100	654	319	1	49	0	7	26	44
2118270 C	reekside	305	264	24	0	7	0	2	4	4
2118766 C	rossgate	225	204	5	0	12	0	0	0	4
2122204 D	ouglass Hills	5484	4529	321	6	182	1	10	90	345
2122474 D	ruid Hills	308	307	0	0	0	0	0	0	1
2127262 F	incastle	817	449	269	3	21	0	1	35	39
2128342 F	orest Hills	444	416	11	1	3	0	0	7	6
2131348 G	ilenview	531	486	0	1	29	0	1	4	10
2131402 G	ilenview Hills	319	311	0	2	1	0	0	1	4
2131420 G	ilenview Manor	191	189	0	0	0	0	0	0.	2
2131870 G	ioose Creek	294	265	6	0	1	0	1	13	8
2132523 G	raymoor-Devondale	2870	2478	165	1	72	3	2	64	85
2132986 G	reen Spring	715	649	37	5	11	0	0	3	10
2136102 H	eritage Creek	1076	1002	27	1	7	0	7	16	16
2136374 H	ickory Hill	114	96	11	0	6	0	0	0	1
2136865 H	ills and Dales	142	138	3	1	0	. 0	0	0	0
2137576 H	ollow Creek	783	722	40	4	8	0	0	3	6
2137630 H	ollyvilla	537	518	10	0	0	0	0	3	6
2138170 H	ouston Acres	507	471	15	0	10	1	1	5	4
2138814 H	urstbourne	4216	3442	179	4	477	2	1	44	67
2138818 H	urstbourne Acres	1811	1092	186	4	323	0	16	32	158
2139304 In	ndian Hills	2868	2723	40	3	45	0	1	35	21
2140222 Je	effersontown	26595	21246	2903	34	481	18	39	548	1326

2182164 Westwood	634	548	34	1	14	0	1	18	18
2183208 Wildwood	261	252	1	0	4	0	0	0	4
2183784 Windy Hills	2385	2242	67	0	35	1	5	13	22
2184486 Woodland Hills	696	642	30	3	7	0	0	6	8
2184576 Woodlawn Park	942	878	20	0	9	0	0	18	17
2184891 Worthington Hills	1446	863	416	4	44	0	6	53	60

Notes: Data is from the 2010 Decennial Census and 2015 American Community Survey 5-year Estimates. City/town counts will not add up to county count because of the exclusion of the "Louisville/Jefferson County Balance" category. AIAN = American Indian/Alaska Native. NHOPI = Native Hawaiian or Other Pacific Islander. Other =